### **EASYBOARD®**

# A1 non-combustible fibre cement Sheathing Board



Technical Data Sheet

### **PRODUCT**

Easyboard® is an A1 non-combustible exterior grade fibre cement board with mesh reinforcing facings.

It is one the first boards of its kind to combine the benefits of Ordinary Portland Cement into a light weight 'score & snap' building board that is quick to install when compared to traditional OPC boards.

### **FEATURES and BENEFITS**

- Easyboard® can be readily fixed with self-drilling screws and simply installed using a traditional utility knife.
- Easyboard® makes an ideal exterior sheathing board to SFS walling
- Easyboard® is inorganic making it very dimensionally stable when compared with traditional wood based boards
- Easyboard® is conformity assessed according to BS EN 12467:2012+A2:2018 "Fibre-cement flat sheets"



- Easyboard® is manufactured with a unique process combining Ordinary Portland Cement, and a reinforcing matrix that enhances the workability and handling properties over traditional fibre cement boards
- It is manufactured in 12.5mm thickness and has a taper on the two long edges of the outer face

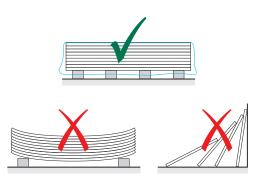
### **TECHNICAL INFORMATION**

Parameter	Value	Tolerance
Reaction to fire (BS EN 13501-1)	A1 (Non-combustible)	N/A
Durability & Strength (BS EN 12467)	Category B, Class 1	N/A
Thickness (mm)	12.5	+/- 10 %
Width (mm)	1200	+/- 0.3 %
Length (mm)	2400	+/- 5 mm
Straightness of Edges (%)	≤ 0.1	N/A
Squareness of Edges (mm/m)	≤ 4	N/A
Dimensional stability (R.H. 30% to 80% @ 20°C)	< 0.1%	+/-
Average Wet Bending Strength (Mpa)	≥ 4	N/A
Apparent Density (kg/m³)	900	Minimum
Weight per sheet (ex-production kg)	39.6	+/- 10 %
Saturated Density (kg/m³)	1225	+/- 10 %
Thermal conductivity (K-value)	0.22 W/mK	N/A
Moisture Content (%)	10	+/- 2.5

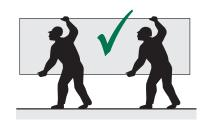
Contact our technical/sales team: 01925 860999

### **DELIVERY & STORAGE**

- Boards should be received in a dry state with pallets protected from weather with plastic sheeting or similar.
- Boards should be stored on flat, dry pallets elevated on skids/battens sufficiently from ground level to prevent board wetting.
- If boards are stored on site for a long period of time they should be kept under cover/ indoors if possible.

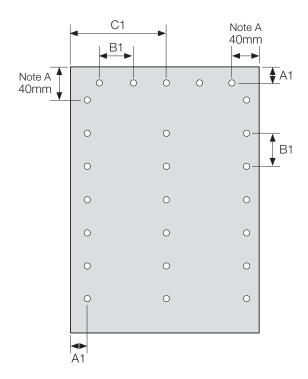


When manually moving boards they should be carried in a vertical orientation.





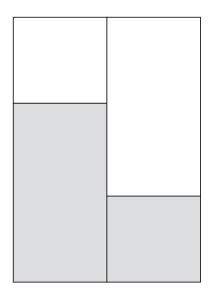
## INSTALLATION External sheathing application



**A1** = 15mm **B1** = ≤250 mm **C1** = 600mm

Note A: The first fixing in from the corner for both horizontal and vertical fixing must be 40mm in from the edge.

Euroform recommends that Easyboard is installed in brick bond fashion as per the diagram.



#### NOTE:

- 4 way joints are not recommended
- Minimum board width should not be less than 600mm
- A minimum 3mm gap should be left at all joints to allow for relative humidity dimension changes.
- Easyboard® should be covered at the board joints with Euroform Versatape and/or Versaseal.
- Easyboard® can be installed in either 'portrait' or 'landscape' orientation.
- Easyboard® may be exposed once installed for up to 12 months before covering with a breather membrane or similar.

### **SITE CUTTING**



Easyboard® can be easily score and snapped with a traditional utility knife.

Use a straight edge and make initial cut to the face of the board.

Apply pressure to cut piece to open the joint up and then run the knife back along the scored line to cut the mesh to the reverse side of the panel to complete cut.

### **WATER PROOFING**

Where boards are used below and within 150mm of DPC level a compatible waterproofing membrane should be applied. Compatible EPDM membranes should be used around other areas at risk of water ingress e.g. at window openings.

### **USE OF BREATHER MEMBRANES**

A suitable breather membrane should be used when using Easyboard® as a sheathing board.

The board should not be relied on to prevent moisture ingress.

Easyboard® is a registered trademark UK00003726804 of SIG Trading Ltd







Euroform is part of

IMPORTANT: The information provided within this document is believed correct and to the best of our available knowledge at its revision date and is provided as suggestion for safe handling, storage, transportation, use and disposal. The information should not be considered obligation in respect of warranty of (technical) performance, quality (specification) or suitability for any application or design. The customer must satisfy themself the product (or draft specification) are relevant and suitable for their need and design intent. Prospective users should test a sample of product under their own conditions to satisfy themselves of its suitability for intended purpose and that expert advice be sought where different applications are contemplated. Due to our policy of continuous improvement we reserve the right to alter or amend published specification or design without prior notice. Reproduction of any part of this publication in any manner is not permitted without our prior written consent